SpeedDeck Range

2022




Speed **Deck**

Contents

About SpeedDeck	4
2x3mSpeedDeck 3x4mSpeedDeck	6
3x6mSpeedDeck 4x6mSpeedDeck	7
3 Step Choral Riser 4 Step Choral Riser	8
3 Step Stage Pie Set / 4 Step Stage Pie Set	g
Build your own SpeedDeck	10
Ramps Storage Accessories	12
Accessories	13
SpeedDeck Light	14
Build your own SpeedDeck Light	15
Tailored design service	18







SpeedLocks

SpeedLocks allow the platforms to be locked together by simply turning the SpeedLock Key. The locks level the platforms and pull them together in one continuous movement, which allows for easy alignment.



SpeedLock key

Platforms are locked by turning the key which is inserted into the top of the stage. There is no need for additional linking pieces or having to go underneath the stage. The status of the SpeedLock is visible from above and allows for instant verification that the platforms are locked together safely.



Strong Platforms

The aluminium frame and diecast corners give the platforms incredible strength whilst being light weight and easy to transport.



Handrails & **Accessories**

Handrail sockets use clamps that are simple, fast, and convenient to install. All SpeedDeck accessories are quick and easy to connect and to remove.



Leg **Sockets**

Platform legs are rigidly locked into position by a flick of the integral quick action lever.



corner joints which are strong, rounded and user friendly which will not damage other things or cause injury to people.

Our most popular SpeedDeck packages available for fast delivery.



2x3m SpeedDeck

Includes:

2x1m SpeedDeck platform with black hexaboard finish x3, platform legs, SpeedLock key, handrails*, and handrail sockets*

Stage Height	*With Handrails	Without Handrails
300mm high	SD23300H	SD23300
600mm high	SD23600H	SD23600
900mm high	SD23900H	SD23900



3x4m SpeedDeck

Includes:

2x1m SpeedDeck platform with black hexaboard finish x6, platform legs, SpeedLock key, handrails*, and handrail sockets*

Stage Height	*With Handrails	Without Handrails
300mm high	SD34300H	SD34300
600mm high	SD34600H	SD34600
900mm high	SD34900H	SD34900



3x6m SpeedDeck

Includes:

2x1m SpeedDeck platform with black hexaboard finish x9, platform legs, SpeedLock key, handrails*, and handrail sockets*

Stage Height	*With Handrails	Without Handrails
300mm high	SD36300H	SD36300
600mm high	SD36600H	SD36600
900mm high	SD36900H	SD36900



Includes:

2x1m SpeedDeck platform with black hexaboard finish x12, platform legs, SpeedLock key, handrails*, and handrail sockets*

Stage Height	*With Handrails	Without Handrails
300mm high	SD46300H	SD46300
600mm high	SD46600H	SD46600
900mm high	SD46900H	SD46900

3 Step Choral Riser

Product code: 140Q9130H

Includes:

2x1m SpeedDeck Platforms with black hexaboard finish, platform tiering sockets, SpeedLock key for handrails, handrail connectors, handrail sockets, platform legs (various heights).



- Quick and simple to set up
- Can be used as either a seated or standing riser
- Risers can be connected side by side to create a wider performance riser

SpeedDeck

4 Step Choral Riser

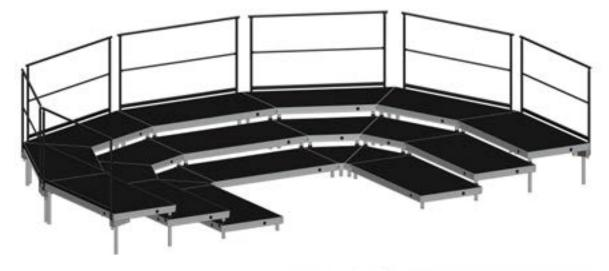
Product code: 140Q9140H

Includes:

2x1m SpeedDeck Platforms with black hexaboard finish, platform tiering sockets, SpeedLock key for handrails, handrail connectors, handrail sockets, platform legs (various heights).



- Quick and simple to set up
- Can be used as either a seated or standing riser
- Risers can be connected side by side to create a wider performance riser



3 Step Stage Pie Set

Product code: 140Q9230H

Combine this 3 step stage pie with our 3 step choral risers to create custom oval configurations.



<u>Speed</u>**Deck**

4 Step Stage Pie Set

Product code: 140Q9240H

Combine this 4 step stage pie with our 4 step choral risers to create custom oval configurations.



Build your own SpeedDeck

Build your own custom SpeedDeck set up using the options below

SpeedDeck Platforms



Product code: 140Q01

1x1m Platform



Product code: 140Q02

2x1m Platform






Product code: 140Q04

8x4ft Platform

Finishes for platforms



Standard Charcoal Carpet

* Custom finishes available on request.



Standard BlackHexaboard

4x4ft Platform

Legs *Adjustable feet available on request



300mm High Legs (set of 4)



600mm High Legs (set of 4)



Handrails





2m Handrail with chair stop



Handrails



Product code: 141Q25

Edge socket for handrail (RH)



Product code: 141Q23

Corner edge socket for handrail



Product code: 141Q29

Intermediate socket for handrail

Skirt for staging



Product code: 108Q0300

Skirt for 300mm high stage



Product code: 108Q0600

Skirt for 600mm high stage



Product code: 108Q0900

Skirt for 900mm high stage

Stairs for Staging



Product code: 145Q11-300

Staircase - 300mm stage height



Product code: 145Q12-600

Staircase - 600mm stage height



Product code: 145Q14-900

Staircase - 900mm stage height



Product code: 141Q22-600

Handrail - 600mm stage height



Product code: 141Q22-900

Handrail - 900mm stage height

Ramps





Accessories











Storage Accessories





Accessories



Product code: 140Q051

SpeedLock Key for Platforms



Product code: 141Q01


SpeedLock Key for Handrails



Product code: 112Q21

Chair Stop 1m















peedDeck Light

SpeedDeck Light

Introducing our lightest ever staging system. Using our uniquely designed stage connectors, the 1x1m platforms are space saving, with underneath leg storage and stage mounted accessories. They are easy to set up, ideal for individuals or when space is tight.



SpeedDeck

DrumDeck 2x2m

Product code: DD22300


Includes:

1x1m Lightweight Deck platforms with non-slip carpet finish x4, legs x 16, clamps x8, and 1 edge mounted stand.

- Portable and lightweight drum riser
- Non slip carpeted finish that helps to mitigate acoustic vibrations and noise
- Attachments available for mic, music and tablet stands, and a speaker, that saves space on the riser and floor area by connecting to the side of the stage

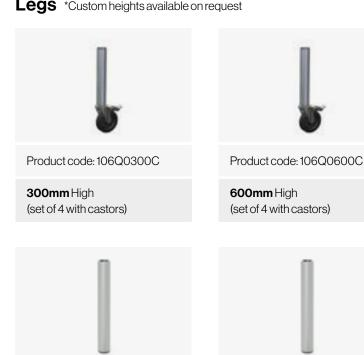
Build your own SpeedDeck Light


Lightweight Platforms *custom finishes available on request.





Legs *Custom heights available on request



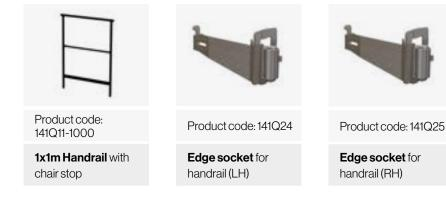


Product code: 106Q0900C

Handrails

300mm High

Product code: 106Q0300



Product code: 106Q0600

600mm High



Product code: 141Q23 Corner edge socket for handrail

Skirt



Product code: 108Q0300

Skirt 300mm (1m lengths)



Product code: 108Q0600

Skirt 600mm (1m lengths)



Product code: 108Q0900

Skirt 900mm (1m lengths)

Stairs for Staging



Product code: 145Q11-300

Staircase - 300mm stage height



Product code: 145Q12-600

Staircase - 600mm stage height



Product code: 145Q14-900

Staircase - 900mm stage height



Product code: 141Q22-600

Handrail - 600mm stage height



Product code: 141Q22-900

Handrail - 900mm stage height

Accessories



Product code: 151Q01

Stage connector



Product code: 152Q02


Universal Edge Mounted Stand



Product code: 152Q01

Jazz Edge Mounted Stand

Accessories



Product code: 112Q21

Chair Stop 1m



Leg Clamps



ored design service

Tailored design service

If you are looking for a bespoke staging set up, we can tailor a solution for you. We have been trusted in creating staging solutions and user accessibility platforms for events, schools, hotels and houses of worship. Designed and custom built in our UK based factory, from the moment of enquiry to delivery you will be looked after by our experienced in-house team.

Step 1:

Understanding your requirements

The first step is to talk to one of our experienced sales team about your staging requirements or send us a technical drawing showing what you need. We will discuss budget, delivery conditions, load and weight requirements alongside other things to consider such as do you require handrails, skirt, stairs or ramps. We will take all of these elements into consideration when creating your custom solution.

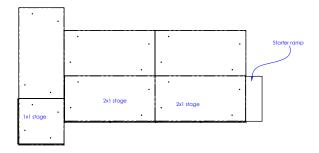
Shapes available



Step 2:

Solution Proposal

Based on your requirements, our design team will either create a drawing detailing your solution or using your existing drawing we will confirm the products required. Either option will be presented in a formal quotation for your approval.







Step 3:

Final Construction

Once approved, the manufacturing process starts for your custom staging solution and final drawing checks are made before it's custom built in our UK factory. Once built, our production team carry out quality checks and then your finished product is packed and shipped ready for you to use.





Contact Us: -

Head Office

Unit 5 Waterside Business Park Eastways, Witham, CM8 3YQ, UK

Website: www.ratstands.com

Phone: **+44 (0)20 8741 4804**

Email: sales@ratstands.com



